Datenblatt, Version 21 - 6/27/2022 1:04 PM - We reserve the right to make technical changes

Datasheet

RATIONAL

iCombi® Classic 20-half size E/G



Capacity

- > Twenty (20) Half-size sheet pans or Twenty (20) Steam table pans or Twenty (20) 1/1 GN
- > Mobile oven rack with 2 1/2 inch rack spacing and tandem casters (63 mm)
- > Handle holder for mobile rack
- Large selection of accessories for various cooking procedures, such as grilling, braising or baking
- For use with 1/1, 1/2, 2/3, 1/3 GN accessories and optional baker's standard accessories (400 x 600 mm)

Combi-steamer mode

- > Steaming 86 °F 266 °F
- > Convection 86 °F 572 °F
- > Combination of steam and convection 86 °F - 572 °F

ClimaPlus

- Climate management humidity measurement and control
- > Humidity setting in 10-% increments

Description

> Combi-steamer in accordance with DIN 18866 for most cooking methods used in commercial kitchens for optional use of steam and convection, individually, one after the other, or combined.
Ventilation approvals: The electrical appliance conforms to the EPA 202 test in accordance with ANSI/NFPA 96 "Ventilation Control and Fire Protection of Commercial Cooking Operations" Refer to UL Listing KNLZ.E148536 (America) or KNLZ7.E148536 (Canada).

Unit description and functions

Cooking functions

- > ClimaPlus: The active climate management in the cooking cabinet, which constantly measures and controls the humidity and guarantees effective dehumidification, combined with high productivity, cooking quality and low energy consumption. Humidity can be adjusted in increments of 10% and monitored via the digital display for precise manual cooking
- > Dynamic air circulation in the cooking cabinet through 3 reversing high-performance fan propellers with five fan speeds that can be programmed manually. The optimal energy yield results in excellent uniformity and short cooking times.
- > High-performance steam generator for optimal steaming performance even at low temperatures below 212°F
- > Integrated, maintenance-free fat separation system without an additional fat filter
- > Cool-down function for quick cooling of the cooking cabinet via a fan propeller
- > Core temperature measurement via core temperature probe and optional positioning aid (accessories)
- > Delta-T cooking for extremely gentle preparation with minimal cooking losses
- > Digital temperature display, can be set to °C or °F, displays target and actual values
- > Cooking cabinet humidity and time displayed digitally; displays target and actual values
- > Individual programming of up to 100 single or multi-stage cooking programs with up to 12 steps
- Individual adjustment of the cooking parameters time, temperature and humidity for a program step during ongoing operation
- > Easy transfer of cooking programs to other cooking systems via USB stick.
- > Integrated hand shower with automatic retraction and switchable spray/jet function
- > Energy-saving, long-lasting LED lighting in the cooking cabinet, with excellent color fidelity to allow quick determination of cooking progress
- > No-charge 4-hour RATIONAL certified chef assistance program

Occupational and operating safety

- > Electronic safety temperature limiter for steam generator and convection heating
- > Integrated fan wheel brake
- > Use of Active Green cleaning tabs and Care tabs (solid cleaning agent) for ideal occupational safety levels
- > HACCP data memory and output via USB
- > Tested according to national and international standards for unsupervised operation
- Maximum tray height 63 inch when using RATIONAL mobile oven rack with 20 trays, 2 4/8 inch rack spacing (loss of USPHS certification)

Networking

- > Integrated, IP-protected USB interface for local data exchange
- > Optional integrated IP-protected Ethernet interface
- > Optional integrated Wi-Fi interface (incl. Ethernet interface)

Cleaning and care

- > Automatic, water pressure-independent cleaning and maintenance system for cooking cabinet and steam generator
- > Care system: Automatic cleaning and descaling of the steam generator
- > 4 cleaning programs of varying degrees for unsupervised cleaning, including overnight
- > Easy and intuitive operation of the cleaning programs: Display of the selected cleaning program, the recommended quantity of tabs and the remaining cleaning time
- > Safe ending of the cleaning in the event of a power failure with no cleaning agent left in the cooking cabinet
- > Use of phosphate and phosphorous-free Active Green cleaner tabs and care tabs
- > Unit door with rear-ventilated double glass panel and hinged inner pane for easy cleaning
- > Inside and outside material: stainless steel DIN 1.4301 / ASTM 304, seamless hygienic cooking cabinet with rounded corners and optimized air flow

> Glass and stainless steel surfaces allow easy, safe external cleaning; IPX5-class protection against spraying water in all directions

Operation

- > 4.3 inch TFT color display and softkeys for easy and intuitive operation. Operating modes and functions are visually highlighted
- > Easy operation and exact settings through a central dial with push function
- > Acoustic prompts and visual messages when user action is required
- > Recirculating hoods (accessories) with situational adjustment of extraction power and service message transmission.

Installation, maintenance and environment

- > Professional installation by RATIONAL-certified technicians recommended
- > Rear in-direct floor drain with air gap is required, and should be supplied in alignment with local code.
- > Adaptation to the installation site (height above sea level) through automatic calibration
- > Operation without water softener and without additional manual descaling possible
- > Flush-mounted installation *
- > Double-pane glass door with integrated sealing mechanism for minimal energy losses
- > Service diagnostic system with automatic service message display
- > Regular maintenance is recommended. Maintenance according to manufacturer recommendations available from RATIONAL service partners
- > 2-year RATIONAL warranty including parts, labor, and travel and 5-year steam generator warranty**
- > * See the installation or planner manual for details
- > ** Terms and conditions apply, see manufacturer warranty statement at www.rational-online.com

Options

- > Mobile rack and air baffle for baker's standard accessories (400 x 600 mm)
- > MarineLine ship version
- > SecurityLine prison / security version
- > MobilityLine mobile version (available to order as a separate accessory)
- > HeavyDutyLine particularly resilient version
- > Integrated fat drain
- > Safety door lock
- > Protection for control panel
- > Lockable control panel
- > Integrated, IP-protected Ethernet interface
- > Integrated Wi-Fi interface (incl. Ethernet interface)

Datenblatt, Version 21 - 6/27/2022 1:04 PM - We reserve the right to make technical changes.

Technical specifications

Dimensions and weights

Dimensions (W x H x D)	
Cooking system (body)	34 1/2 x 71 1/8 x 33 3/8 inches
Cooking system (total)	34 1/2 x 73 3/4 x 35 7/8 inches
Cooking system with packaging	39 5/8 x 80 3/8 x 39 7/8 inches
Maximum working height of top level*	≤ 5 ft. 2 7/8 inches

* when using a RATIONAL mobile rack, Size 20-half size with 20 levels, level spacing 62 mm

Weights	
Maximum load size per level	33 lb
Maximum total load capacity	198 lb
Weight - electric unit without packaging	542 lb
Weight - electric unit with packaging	622 lb
Weight - gas unit without packaging	589 lb
Weight - gas unit with packaging	670 lb

Electrical connection conditions

Connected loads - electric 37.2 kW Steam power 36 kW Breaker 125 A Connection impedance 0.09Ω Running AMPS $103.3 \text{ A} (208 \text{ V}) / 89.5 \text{ A} (240 \text{ V})$ Cable diameter $400 \text{ A} = 400 \text{ A} = 400 \text{ A}$ Steam power $400 \text{ A} = 400 \text{ A} = 400 \text{ A}$ Connection impedance $400 \text{ A} = 400 \text{ A} = 400 \text{ A}$ Connection impedance $400 \text{ A} = 400 \text{ A} = 400 \text{ A}$ Connection impedance $400 \text{ A} = 400 \text{ A} = 400 \text{ A}$ Connection impedance $400 \text{ A} = 400 \text{ A} = 400 \text{ A}$ Cable diameter $400 \text{ A} = 400 \text{ A} = 400 \text{ A}$ Cable diameter $400 \text{ A} = 400 \text{ A}$ Cable diameter $400 \text{ A} = 400 \text{ A}$ Cable diameter $400 \text{ A} = 400 \text{ A}$	Voltage 3 ph 208 V / 240 V		
Convection power 36 kW Breaker 125 A Connection impedance 0.09Ω Running AMPS $103.3 \text{ A} (208 \text{ V}) / 89.5 \text{ A} (240 \text{ V})$ Cable diameter $400 \text{ AWG } 2 \text{ 194}^{\circ}\text{F}$ Voltage $3 \text{ ph } 440 \text{ V} / 480 \text{ V}$ Connected loads - electric 37.2 kW Steam power 36 kW Convection power 36 kW Breaker 60 A Connection impedance 0.09Ω Running AMPS $48.8 \text{ A} (440 \text{ V}) / 44.7 \text{ A} (480 \text{ V})$	Connected loads - electric	37.2 kW	
Breaker 125 A Connection impedance 0.09Ω Running AMPS $103.3 \text{ A} (208 \text{ V}) / 89.5 \text{ A} (240 \text{ V})$ Cable diameter $AWG 2 194^{\circ}F$ Voltage 3 ph 440 V / 480 V Connected loads - electric 37.2 kW Steam power 36 kW Convection power 36 kW Breaker 60 A Connection impedance 0.09Ω Running AMPS $48.8 \text{ A} (440 \text{ V}) / 44.7 \text{ A} (480 \text{ V})$	Steam power	36 kW	
$\begin{array}{lll} \text{Connection impedance} & 0.09 \ \Omega \\ \text{Running AMPS} & 103.3 \ \text{A} \ (208 \ \text{V}) \ / \ 89.5 \ \text{A} \ (240 \ \text{V}) \\ \text{Cable diameter} & \text{AWG 2 194}^{\circ}\text{F} \\ \text{Voltage 3 ph 440 V} \ / \ 480 \ \text{V} \\ \text{Connected loads - electric} & 37.2 \ \text{kW} \\ \text{Steam power} & 36 \ \text{kW} \\ \text{Convection power} & 36 \ \text{kW} \\ \text{Breaker} & 60 \ \text{A} \\ \text{Connection impedance} & 0.09 \ \Omega \\ \text{Running AMPS} & 48.8 \ \text{A} \ (440 \ \text{V}) \ / \ 44.7 \ \text{A} \ (480 \ \text{V}) \\ \end{array}$	Convection power	36 kW	
Running AMPS Cable diameter Voltage 3 ph 440 V / 480 V Connected loads - electric Steam power Convection power Breaker Connection impedance Running AMPS 103.3 A (208 V) / 89.5 A (240 V) 89.5 A (240 V)	Breaker	125 A	
Cable diameter AWG 2 194°F Voltage 3 ph 440 V / 480 V Connected loads - electric 37.2 kW Steam power 36 kW Convection power 36 kW Breaker 60 A Connection impedance 0.09 Ω Running AMPS 48.8 A (440 V) / 44.7 A (480 V)	Connection impedance	0.09 Ω	
Voltage 3 ph 440 V / 480 VConnected loads - electric37.2 kWSteam power36 kWConvection power36 kWBreaker60 AConnection impedance0.09 ΩRunning AMPS48.8 A (440 V) / 44.7 A (480 V)	Running AMPS	103.3 A (208 V) / 89.5 A (240 V)	
Connected loads - electric 37.2 kW Steam power 36 kW Convection power 36 kW Breaker 60 A Connection impedance 0.09 Ω Running AMPS 48.8 A (440 V) / 44.7 A (480 V)	Cable diameter	AWG 2 194°F	
Steam power 36 kW Convection power 36 kW Breaker 60 A Connection impedance 0.09 Ω Running AMPS 48.8 A (440 V) / 44.7 A (480 V)	Voltage 3 ph 440 V / 480 V		
Convection power 36 kW Breaker 60 A Connection impedance 0.09Ω Running AMPS $48.8 \text{ A} (440 \text{ V}) / 44.7 \text{ A} (480 \text{ V})$	Connected loads - electric	37.2 kW	
Breaker 60 A Connection impedance 0.09 Ω Running AMPS 48.8 A (440 V) / 44.7 A (480 V)	Steam power	36 kW	
Connection impedance 0.09Ω Running AMPS $48.8 \text{ A} (440 \text{ V}) / 44.7 \text{ A} (480 \text{ V})$	Convection power	36 kW	
Running AMPS 48.8 A (440 V) / 44.7 A (480 V)	Breaker	60 A	
	Connection impedance	0.09 Ω	
Cable diameter AWG 4 140°F	Running AMPS	48.8 A (440 V) / 44.7 A (480 V)	
	Cable diameter	AWG 4 140°F	

Not supplied with cable connection

Connected loads - gas

Natural gas G20	
Nominal heat load, total	159500 BTU
Nominal heat load, Steam mode	144500 BTU
Nominal heat load, Hot Air mode	159500 BTU
Required connection flow pressure	6.5 – 10 inch w.c.
Liquid gas	
Nominal heat load, total	156000 BTU
Nominal heat load, Steam mode	141000 BTU
Nominal heat load, Hot Air mode	156000 BTU
Required connection flow pressure	10 – 15 inch w.c.

3/4" NPT with 3/4" gas shut off Additional gas types and voltages available on request

Connected loads - gas

Voltage 1 ph 208 V		
Connected loads - gas	1.3 kW	
Breaker	15 A	
Running AMPS	6.3 A	

Voltage 1 ph 120 V		
Connected loads - gas	1.3 kW	
Breaker	15 A	
Running AMPS	10.8 A	

All gas units are supplied with a 6 ft cord.

Connection conditions water

Water inlet (pressure hose), each	3/4"
Water pressure (flow pressure), each	14.5-87.0 psi
Maximum flow rate per cooking system	12 l/min
Water drain, each	2" OD
Max short-term amount of wastewater	0.11 gal/sec

Use only high-temperature resistant drain pipe

Water quality requirements

Untreated water can be 0 to 24.5 gr/gal (0 to 420ppm) hardness. We do not recommend treated water hardness < 5 gr/gal (86ppm) because the water could be corrosive. Sodium ion exchangers are not recommended; H+ Ion exchange systems are recommended. Water that does not meet the following minimum standards will require the proper conditioning

Contaminant	Water Requirements	If > than recom- mended
Sand / Particles	< 15 µm	Particle filter
Chlorine (CI2)	< 0.012 gr/gal (0.2 ppm)	Active carbon filter
Chloride (CI-)	< 4.68 gr/gal (80 ppm)	RO

Connected loads - exhaust air and thermal load

Latent heat load	6492 BTU
Sensible heat emission	8639 BTU
Sound level (electric)	60 dBA
Sound level (gas)	65 dBA

Connection loads - data

LAN data interface	RJ45
WiFi data interface	IEEE 802.11 a/g/n

Minimum distances at installation

Clearance Requirements

To facilitate servicing, we recommend leaving a 20" (500 mm) gap on the left-hand side of the unit. If there is not 20" (500 mm) left side clearance available, provisions for moving the unit to the left for service access must be made. Such provisions include, but are not limited to, having quick connections (water, gas, etc.) and lengthened electrical connections with flexible cords.

If there are no external heat sources acting on the unit, there should be at least 2" (50 mm) of clearance on either side of the unit. The back of the unit can be mounted flush with the wall.

If a high temperature heat source is on the left side of the unit, clearance of at least 14" (350 mm) must be maintained on the left-hand side. This clearance may be reduced to 2" (50 mm) if a heat shield is used (see accessories).

Recommended clearance from unobstructed rear exhaust pipes and any surface collecting grease or flammable material; 16" (400 mm) gas, 10" (254 mm) electric. It is recommended to have a hood overhang of 6" (150 mm) to 18" (450 mm) at the front of the unit and 6" (150 mm) on the sides if installed at the end of the cooking line. Please refer to the Installation Manual for additional technical data and for instructions on installation and setup.

Installation conditions

> Observe all local and country-specific standards and regulations regarding the installation and operation of industrial cooking appliances. The local standards and regulations for interior ventilation systems must also be taken into account.

Approvals













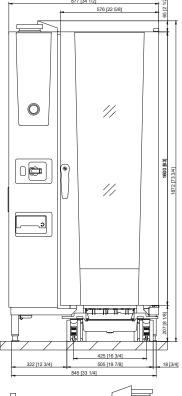


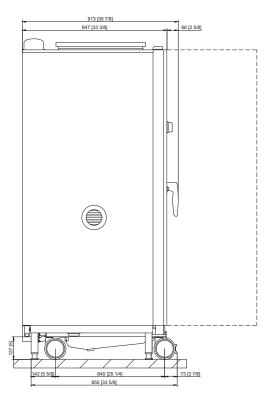


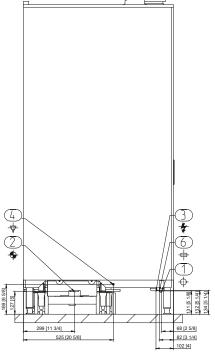
NSF Certification

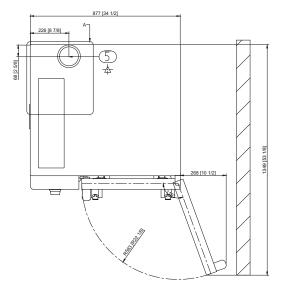
iCombi Pro (LM100) and iCombi Classic (LM200) are NSF-certified, shown on the NSF list.

Technical drawing, electrical



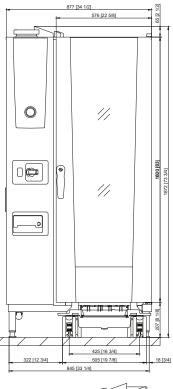


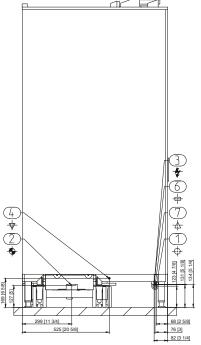


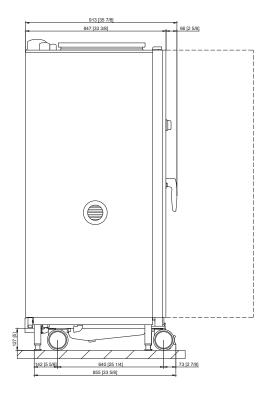


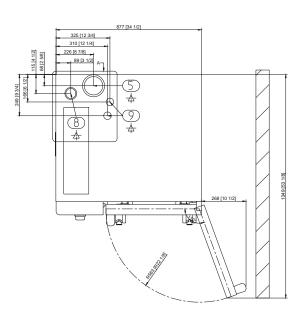
1	Water inlet
2	Water drain
3	Electrical connection
4	Equipotential bonding
5	Ventilation pipe
6	Ethernet interface

Technical drawing, gas









1	Water inlet
2	Water drain
3	Electrical connection
4	Equipotential bonding
5	Ventilation pipe
6	Ethernet interface
7	Gas connection
8	Exhaust pipe gas (steam)
9	Exhaust pipe gas (convection)

Accessories

Accessories	Item number
RATIONAL Active Green cleaning agent tabs – guarantee the best cleaning performance	Item no. 56.01.535
RATIONAL Care tabs – effectively prevent limescale deposits	Item no. 56.00.562
Condensation breaker – diverts steam and vapors to an existing exhaust air system Sizes 20-half size and 20-full size	Item no. 60.75.326
Ramp - evens out inclines (up to 3%) allowing mobile rack to be rolled in smoothly Size 20-half size	Item no. 60.21.262
Mobile oven rack and mobile plate oven rack – for simple loading outside the cooking system	See Cooking Systems and Accessories catalog
Heat shield – for installing a unit near a heat source, e.g. a grill - Size 20-half size	Item no. 60.75.829
Mobile catering stand - especially for heavy mobile catering usage	Item no. 60.21.336
RATIONAL USB stick – to securely transfer cooking programs and HACCP data	Item no. 42.00.162
RATIONAL Double Water Filter - for Combi Duo 6-full size/6-full size and 6-full size/10-full size or if used for more than 2 units	Item no. 1900.1150US
RATIONAL Single Water Filter – for all single models and Combi-Duo XS/XS, 6 -half size/ 6 -half size and 6 -half size/ 10 -half size	Item no. 1900.1154US

We offer a wide range of cooking accessories to help you achieve ideal cooking results; for more information, please consult our accessories brochure, ask your dealer, or visit www.rational-online.com

Planner	RATIONAL AG
	1701 Golf Road, Suite C-120, Commercium Rolling Meadows, IL 60008
	Fax: 847-755-9583
	Email: info@rational-online.com
	Visit us on the internet: www.rational-online.com