

Equipment for the Foodservice Industry value + quality + service

# Worktables with Sink Left



**Worktables with Sink Left** 

**Features** 

### Features:

- Sinks come with 1 7/8" center drain hole and come with drain mini-basket
- Sinks come with 4" center pre-cut holes for standard deck mount faucet (faucet not included)
- Heavy duty, 18 gauge, Type 430 stainless steel top provides long life
- Top is TIG welded
- Entire top surface is machine polished to a satin finish
- Reinforced to exceed industry standards
- Galvanized hat channels are secured to top by structural adhesive and weld studs

- Gussets welded to support hat sections
- Hemmed edges provide strength and safety
- Simple assembly
- Shipped unassembled for reduced cost and space
- Galvanized legs and undershelf for durability and economy
- Die cast reinforced leg sockets for stability
- Legs are 1 5/8" diameter
- Adjustable ABS bullet feet to accommodate uneven flooring
- 84" and above have 6 legs
- Specifications subject to change without notice.

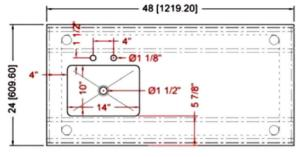


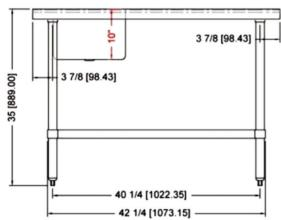


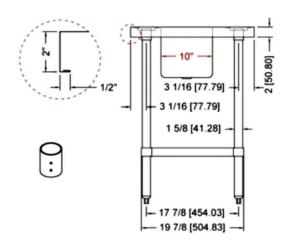


## **Worktables with Sink Left**

**Specifications** 







# **WORKTABLES WITH SINK LEFT 24" DEPTH**

Product #	Width —	Shipping Dimensions			Weight
		L"	W"	H"	(lbs)
TTUBL2448	48	50	26	14	86
TTUBL2460	60	62	26	14	98
TTUBL2472	72	74	26	14	111
TTUBL2484	84	86	26	14	125
TTUBL2496	96	98	26	14	136

### **WORKTABLES WITH SINK LEFT 30" DEPTH**

Product #	Width —	Shipping Dimensions			Weight
		L"	W"	H"	(lbs)
TTUBL3048	48	50	32	14	95
TTUBL3060	60	62	32	14	110
TTUBL3072	72	74	32	14	125
TTUBL3084	84	86	32	14	140
TTUBL3096	96	98	32	14	156

