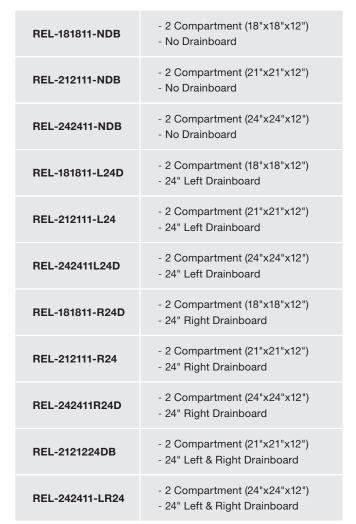


# Stainless Steel Sinks Two Compartment, Optional Drainboard Configurations

- High quality stainless steel finish
- Coved corners
- Hand formed and hand welded
- Recessed 3-1/2" corner drain comes standard
- Supplied with stainless steel wall bracket
- 1-1/2" galvanized tubular legs with adjustable ABS bullet feet
- 18 gauge, 200 series stainless steel
- NSF & CSA approved







Specifications subject to change without notice.

# Refer to the following pages for drawings and dimensions



Two Compartments, No Drainboards

- High quality stainless steel finish
- Coved corners
- Hand formed and hand welded
- Recessed 3-1/2" corner drain comes standard with all models
- Supplied with stainless steel wall bracket
- 1-1/2" galvanized tubular legs with adjustable ABS bullet feet
- 18 gauge, 200 series stainless steel
- NSF & CSA approved

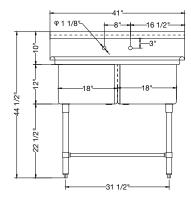


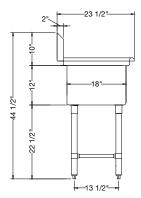


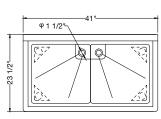


# REL-181811-NDB / Bowl Size: 18"x18"x12" / No Drainboard



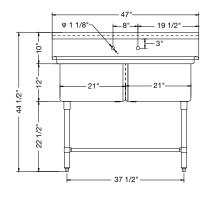


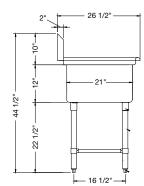


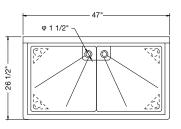


# REL-212111-NDB / Bowl Size: 21"x21"x12" / No Drainboard



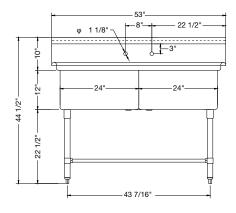


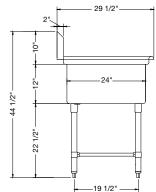


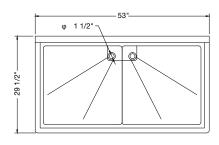


# REL-242411-NDB / Bowl Size: 24"x24"x12" / No Drainboard











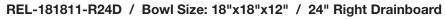
Two Compartments, 24" Right Drainboard

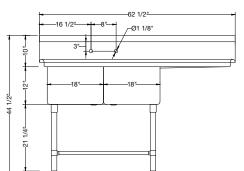
- High quality stainless steel finish
- Coved corners
- Hand formed and hand welded
- Recessed 3-1/2" corner drain comes standard with all models
- Supplied with stainless steel wall bracket
- 1-1/2" galvanized tubular legs with adjustable ABS bullet feet
- 18 gauge, 200 series stainless steel
- NSF & CSA approved

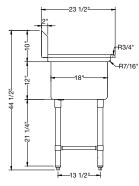


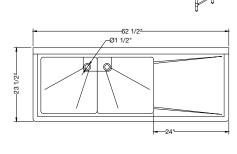






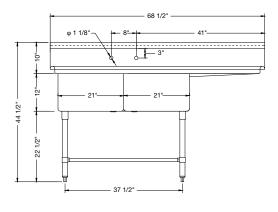


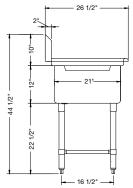


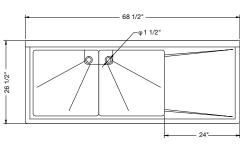


REL-212111-R24 / Bowl Size: 21"x21"x12" / 24" Right Drainboard



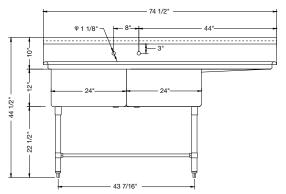


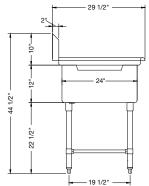


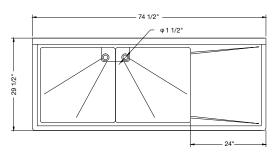


# REL-242411R24D / Bowl Size: 24"x24"x12" / 24" Right Drainboard











Two Compartments, 24" Left Drainboard

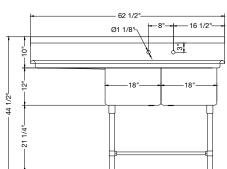
- High quality stainless steel finish
- Coved corners
- Hand formed and hand welded
- Recessed 3-1/2" corner drain comes standard with all models
- Supplied with stainless steel wall bracket
- 1-1/2" galvanized tubular legs with adjustable ABS bullet feet
- 18 gauge, 200 series stainless steel
- NSF & CSA approved



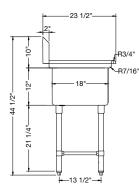


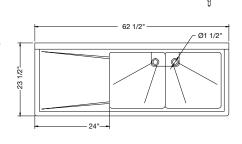




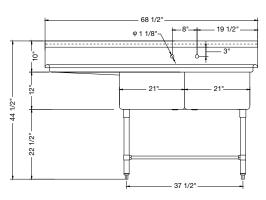


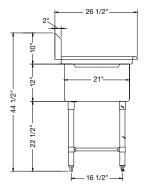
31 1/2"-

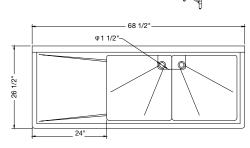




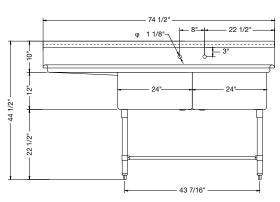
REL-212111-L24 / Bowl Size: 21"x21"x12" / 24" Left Drainboard

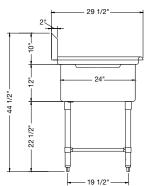


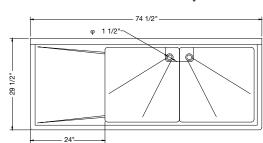




# REL-242411-L24D / Bowl Size: 24"x24"x12" / 24" Left Drainboard









Two Compartments, 24" Left & Right Drainboards

Rate of the same o

- High quality stainless steel finish
- Coved corners

44 1/2"

55

- Hand formed and hand welded
- Recessed 3-1/2" corner drain comes standard with all models
- Supplied with stainless steel wall bracket

<del>|-</del>-8"-

37 1/2"

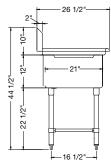
- 1-1/2" galvanized tubular legs with adjustable ABS bullet feet
- 18 gauge, 200 series stainless steel
- NSF & CSA approved

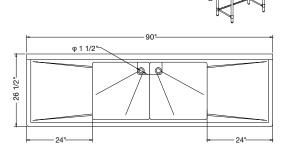




# REL-2121224DB / Bowl Size: 21"x21"x12" / 24" Left & Right Drainboards







# REL-242411-LR24 / Bowl Size: 24"x24"x12" / 24" Left & Right Drainboards



